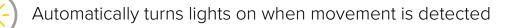


APOLLO PIR



5 minute PIR sensor/switch

Choice of lighting levels

Quick and easy to install

E-type approved

÷Ťį











DESIGNED, DEVELOPED AND MANUFACTURED IN GREAT BRITAIN

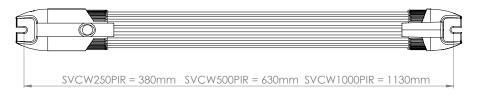


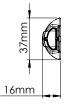
APOLLO PIR

Built in PIR sensor/switch - The electronics used within the PIR sensor/switch have been designed to detect the movement of body heat to activate the sensor. Once the sensor has been triggered, the unit will switch on for the specified time before automatically switching off, preventing any unnecessary load, thereby extending battery life. If continuous movement is detected then the lights will remain on.

Long life, high intensity Cree LEDs - The Apollo PIR incorporates the Orizon LED strip light which uses the latest in Cree LED technology, offering optimum performance and extended life. This unit is available with a choice of light output and lengths to suit a wide variety of applications and budgets.

Quick and easy to install - The Apollo is simply fixed into place by the end caps, making it suitable for both new vehicle specifications and retrofitting into existing vehicles.





-	SVCW250	0PIR = 400mm	SVCW500PIR = 650mm	SVCW1000PIR = 113	50mm
F					
\leq					

SPECIFICATION ALL DIMENSIONS HAVE A TOLERANCE OF +/					
	12VDC	SVCW250PIR (12 LED - 12V)	SVCW500PIR (24 LED - 12V)		
Voltage Range Average Current Light Output Watts Weight Temp. Range IP Rating	VDC A Im W kg °C IP	10-14 0.24 320 3W 0.08 -30 to +40 IP50	10-14 0.44 640 6W 0.13 -30 to +40 IP50	The PIR version is not currently available with 48 LEDs in 12V	
	24VDC	SVCW250/2PIR (12 LED - 24V)	SVCW500/2PIR (24 LED - 24V)	SVCW1000/2PIR (48 LED - 24V)	
Voltage Range Average Current Light Output Watts Weight Temp. Range IP Rating	VDC A Im W kg °C IP	20-28 0.12 320 3W 0.08 -30 to +40 IP50	20-28 0.22 640 6W 0.13 -30 to +40 IP50	20-28 0.5 1280 12W 0.26 -30 to +40 IP50	

E & OE | Calculations based on average LED values @ 13.2V (for 12V models) and @ 26V (for 24V)

