# INTERIOR LGHTING

# 215 INTERIOR LIGHTS 218 STRIP LIGHTS 223 PIR SWITCHES

From ambulances to agricultural machinery, the range of interior lighting available from Dun-Bri Group can be seen across Europe. Ranges include strip lights, interior lighting consisting of a wide range of sizes and shapes, panel luminaires and more specialist lights for trauma and transport applications. For more help and advice, call us on 01763 274185







www.dun-bri.com / 01763 274185

## FIND BY PRODUCT TYPE



**Interior Lights** Page 215

Whether adding to existing lighting, or starting from scratch, we have a huge range of LED interior lights from a range of



Strip Lights Page 218

and many other applications, this range of LED strip lights will



**PIR Switches** Page 223

Automate your interior lighting with this select range of PIR switches

## FIND BY ILLUMINATION TYPE



## LED

Our most extensive ranges of marker lights are in LED, with some brands being stocked exclusively in this technology which lasts longer, uses less energy to keep lit and is less susceptible to



Bulb

While being replaced by newer LED models, we still sell a huge array of bulb marker lights which are stocked to allow for replacement of damaged lights as well as for new build projects

## FIND BY BRAND



## Dun-Bri Group®

lighting is backed up of our lights are 'E' type

Strip lights



## Hella<sup>®</sup>

our Hella stocked range currently sell

Interior lights



## Labcraft

- - Interior lightsStrip lightsPIR switches



Labcraft

## LED Autolamps®

With an all-LED range

- Interior lightsStrip lights



## Truck-lite®

Rubbolite, Truck-Lite and FER, we now have a huge range of LED and bulb marker lights

Interior lights



#### WAS

Group's range for 2017, range of vehicle lighting -

- Interior lightsStrip lights









**Labcraft Callisto** LED Interior Light



Fly lead connection

58mm (dia) x 14mm (d)

C White

CE, IP66

(1) 10 years

\*

ô LED

×







**Labcraft Megalux LED Interior Light** 





\* Fly lead connection



132mm (dia) x 14mm (d) ×







\* Fly lead connection

**Labcraft Callisto** 

LED Interior Light

8 LED

X 58mm (dia) x 14mm (d)

✓ CE, IP50

10 years



Labcraft





Labcraft

Labcraft



C Labcraft



**Labcraft Megalux** LED Interior Light



C White

🛠 Fly lead connection

LED

132mm (dia) x 14mm (d)

ECE R10, IP66

① 10 years



**Labcraft Megalux Enviro** LED Interior Light

12-24v 391.PD141EMV

C White

🛠 Fly lead connection

LED

132mm (dia) x 14mm (d)

✓ ECE R10, IP66

(h) 10 years



**Labcraft Megalux Enviro** 

**LED** Interior Light

12v 391.PD141/EPIR 24v 391.PD141/2EPIR

C White

🛠 Fly lead connection

8 LED

X 132mm (dia) x 14mm (d)

✓ ECE R10, IP66

① 10 years



## **Labcraft Microlux**

**LED Interior Light** 



- \* Fly lead connection
- 8 LED
- 128mm (l) x 100mm (h) x 15mm (d)
- ECE R10, IP67
- ① 10 years



## Labcraft Superlux **LED** Interior Light

391.089H

- ★ Fly lead connection
- 8 LED
- 128mm (l) x 100mm (h) x 15mm (d)
- ECE R10, IP67
- (b) 10 years



## **Labcraft Hyperlux LED** Interior Light

391.056H

- ★ Fly lead connection
- 8 LED
- × 298mm (I) x 100mm (h) x 15mm (d)
- ✓ ECE R10, IP67
- ① 10 years



## **Labcraft Powerlux LED** Interior Light

- 12-24v 391.056
- C White
- \* Fly lead connection
- å LED
- X 298mm (l) x 100mm (h) x 15mm (d)
- ✓ ECE R10, IP67
- (1) 10 years



**Labcraft Powerlux** 

LED Interior Light

\* Fly lead connection

✓ ECE R10, IP67

(b) 10 years

× 298mm (l) x 100mm (h) x 15mm (d)

24v 391.056PIR

C White

ô LED

# Labcraft





## **Labcraft Novalux LED** Interior Light



- C White
- \* Fly lead connection
- 8 LED
- X 107mm (I) x 44mm (h) x 14mm (d)
- ✓ ECE R10, IP60
- (b) 10 years



## **Labcraft Novalux LED** Interior Light

- 12-24v 391.TI3R21MW
- C White
- 🛠 Fly lead connection
- 8 LED
- 107mm (l) x 44mm (h) x 2mm (d)
- ✓ ECE R10, IP66
- ① 10 years



**LED Autolamps** LED Interior Light

- 12-24v 309.146W10
- C White
- \* Fly lead connection
- å LED
- 146mm (d) x 41mm (d)
- ✓ CE, IP66
- (L) 3 years



**LED Autolamps LED** Interior Light

- 12-24v 309.147W10
- C White
- ★ Fly lead connection
- 8 LED
- X 146mm (d) x 46mm (d)
- ✓ CE, IP66
- (1) 3 years

















Cabcraft





## **LED Autolamps LED Interior Light**

- 12v 309.148WW12
- C White
- \* Fly lead connection
- 8 LED
- 148mm (l) x 71mm (h) x 20mm (d)
- CE, IP55
- ① 2 years





- 12v 309.7524WR
- C White/Red
- ★ Fly lead connection
- 6 LED
- X 75mm (dia) x 17mm (d)
- ✓ CE, IP55
- ① 3 years





- 12v 309.7524WB
- C White/Blue
- \* Fly lead connection
- **∂** LED
- X 75mm (dia) x 17mm (d)
- ✓ CE, IP55
- (L) 3 years



















## **LED Autolamps LED** Interior Light

12v 309.7524RW

- C Red
- \* Fly lead connection
- å LED
- X 75mm (dia) x 17mm (d)
- ✓ CE, IP55
- (L) 3 years



- 12v 309.79WWR12
- C White
- \* Fly lead connection
- 8 LED
- 75mm (dia) x 17mm (d) ×
- CE, IP55
- ① 2 years

## Truck-lite 707/04/08 **LED** Interior Light

- 12-24v 360.7070408
- C White
- \* Fly lead connection
- 8 LED
- × 250mm (l) x 75mm (h) x 20mm (d)
- ✓ ECE R10, IP67
- ① 2 years











Trucklite













## Truck-lite 707/01/08 **LED** Interior Light

12-24v 360.7070108

- C White
- ★ Fly lead connection
- 8 LED
- 250mm (I) x 75mm (h) x 20mm (d)
- ✓ ECE R10, IP67
- ① 2 years

## Truck-lite 708/03/35 **LED** Interior Light

- 12-24v 360.7080335
- C White
- \* Fly lead connection
- 8 LED
- 147mm (dia) x 23mm (d)
- ✓ ECE R10, IP68
- (L) 3 years

# Truck-lite 708PIR/03/35 **LED** Interior Light



- C White
- ★ Fly lead connection
- 6 LED
- × 147mm (dia) x 23mm (d)
- ✓ ECE R10, IP68
- ① 3 years











W

















## WAS LW07 LED Interior Light

12-24v 335.723



\* Fly lead connection

8 LED

X 84mm (I) x 24mm (h) x 10mm (d)

ECE R10, IP68

(b) 1 year





12v 335.724

24v 335.725



★ Fly lead connection

å LED

X 84mm (I) x 24mm (h) x 10mm (d)

✓ ECE R10, IP68

① 1 year







12v 335.LW01





\* Fly lead connection

**∂** LED

X 333mm (I) x 30mm (h) x 32mm (d)

✓ ECE R10, IP68

1 year



- Labcraft LED Map Light
- 12v 391.ML2271
- 24v 391.ML2271/2
- C White/Red
- ★ Fly lead connection
- 8 LED
- X 460mm (I) x 35mm (h) x 18mm (d)
- ✓ CE, IP40
- ① 10 years



## Hella Map Light

- 12-24v 365.2AB004532001
- C White
- ★ Fly lead connection
- 5w W5W wedge bulb
- **X** 546mm (l) x 46mm (h) x 40mm (d)
- ✓ CE, IP54



#### Labcraft Flux

LED Panel Interior Light

- 12v 391.F250CW24
- C White
- ★ Fly lead connection
- 8 LED
- X 307mm (I) x 90mm (h) x 11mm (d)
- ✔ ECE R10, IP50
- ① 10 years



## **Labcraft Flux**

LED Panel/Trauma Interior Light

- 12-24v 391.F25024RT
- C White/Red
- 🛠 Fly lead connection
- X 307mm (I) x 90mm (h) x 11mm (d)
- ECE R10, IP50
- 10 years



## Labcraft Flux

**LED Panel Interior Light** 

- 391.F500CW48
- C White
- Fly lead connection
- **X** 570mm (I) x 90mm (h) x 11mm (d)
- ECE R10, IP67
- 10 years



## Labcraft Flux

**LED Panel Interior Light** 

- 12-24v 391.F500CW96
- C White
- \* Fly lead connection
- X 570mm (I) x 90mm (h) x 11mm (d)
- ECE R10, IP60
- 10 years



## **Labcraft Flux**

LED Panel/Trauma Interior Light

- 391.F500CW96T
- C White/Red
- Fly lead connection
- 570mm (I) x 90mm (h) x 11mm (d)
- ECE R10, IP66
- 10 years



## Labcraft Omega

**LED Panel Interior Light** 

- **12v** 391.MX3
- **24v** 391.MX3/2



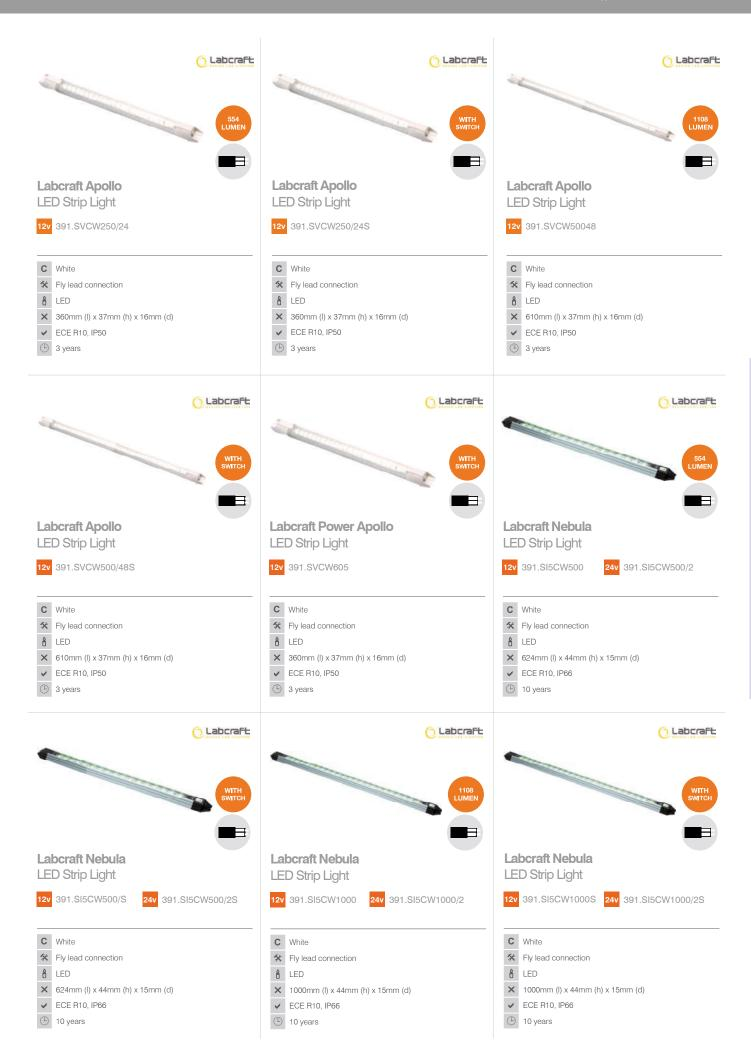


- Fly lead connection
- 8 LED
- × 295mm (I) x 60mm (h) x 13mm (d)
- ECE R10, IP60
- 10 years



## **Dun-Bri Group Valueline** LED Strip Light

- 12v 391.100
- C White
- Fly lead connection
- 8 LED
- **X** 270mm (l) x 18mm (h) x 18mm (d)
- ✓ ECE R10, IP66
- (L) 3 years



www.dun-bri.com / 01763 274185



LED Strip Light

- 12v 391.SI5605/12v
- 24v 391.SI5605/24v
- C White
- 🛠 Fly lead connection
- 8 LED
- **X** 624mm (l) x 44mm (h) x 15mm (d)
- ✔ ECE R10, IP66
- ① 10 years



LED Strip Light

- 12v 391.Sl56055/12v
- 24v 391.SI56055/24v
- C White
- 🛠 Fly lead connection
- 8 LED
- **X** 624mm (l) x 44mm (h) x 15mm (d)
- ✓ ECE R10, IP66
- ① 10 years



LED Strip Light

- 12v 391.LEDCW605 24v 391.LEDCW605/2
- C White
- 🛠 Fly lead connection
- 6 LED
- × 272mm (l) x 18mm (h) x 11mm (d)
- ✓ ECE R10, IP66
- 10 years



## **Labcraft Orizon**

LED Panel Interior Light

- 12v 391.LEDCW500PVI 24v 391.LEDCW500PVI/2
- C White
- ★ Fly lead connection
- 8 LED
- X 522mm (I) x 18mm (h) x 11mm (d)
- ✓ ECE R10, IP66
- ① 10 years



## **Labcraft Orizon**

**LED Strip Light** 

- 12v 391.LEDCW1000PVI. 24v 391.LEDCW1000PVI/2
- C White
- ★ Fly lead connection
- X 1022mm (l) x 18mm (h) x 11mm (d)
- ECE R10, IP66
- 10 years



## **Labcraft Power Orizon**

LED Strip Light

- 12v 391.LEDCW1205
- 24v 391.LEDCW1205/2
- C White
- \* Fly lead connection
- 8 LED
- X 522mm (I) x 18mm (h) x 11mm (d)
- ECE R10, IP66
- (1) 10 years



LED Strip Light

- 12v 391.KL605
- 24v 391.KL605/2/24v
- C White
- 🛠 Fly lead connection
- 381mm (I) x 78mm (h) x 24mm (d)
- ECE R10, IP50
- 10 years



## Labcraft Trilite LED

LED Strip Light

- 12v 391.KL1205
- 24v 391.KL1205/2



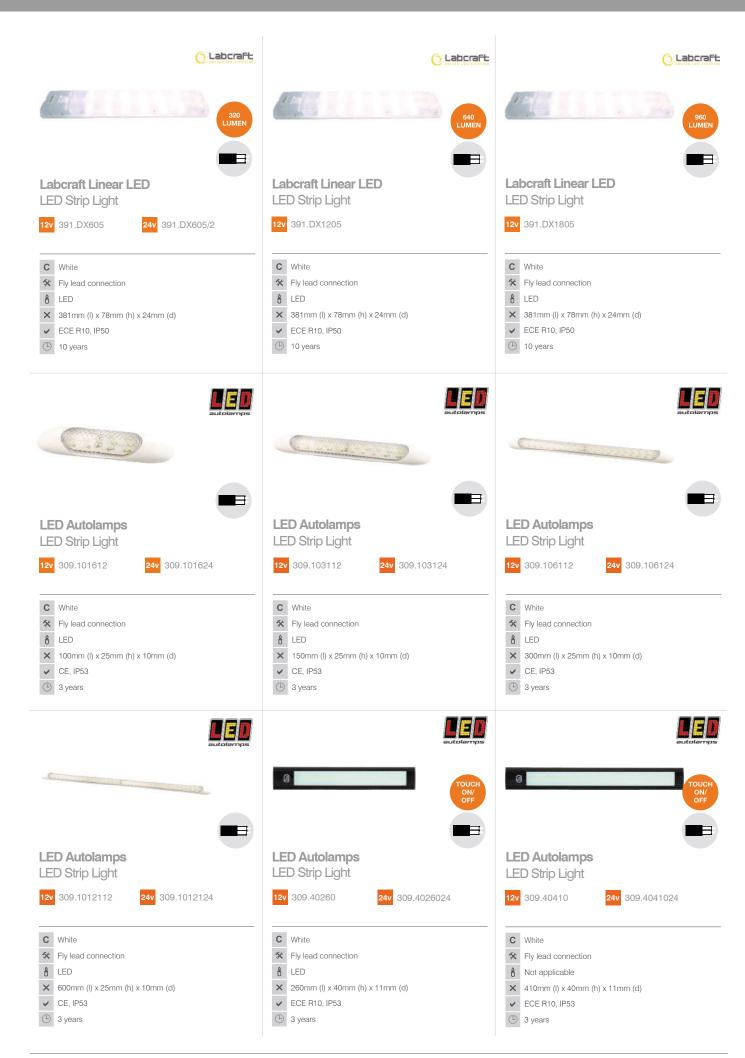
- 🛠 Fly lead connection
- 8 LED
- X 381mm (I) x 78mm (h) x 24mm (d)
- ✓ ECE R10, IP50
- (1) 10 years

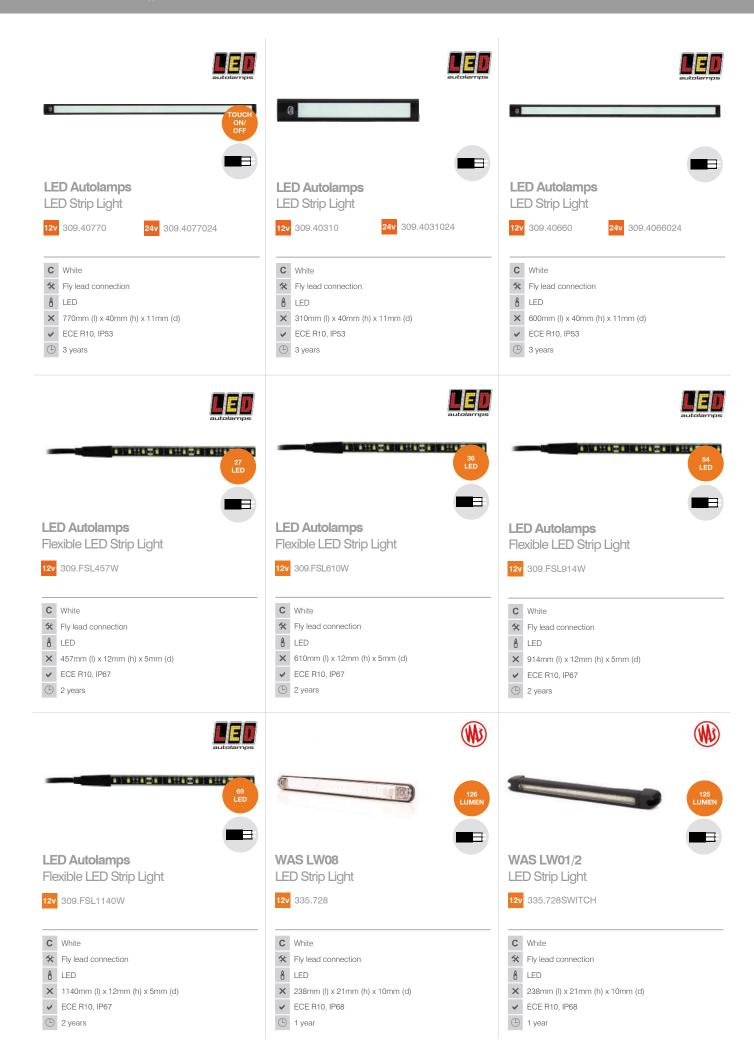


## LED Strip Light

12v 391.KL1805

- C White
- 🛠 Fly lead connection
- 8 LED
- X 381mm (I) x 78mm (h) x 24mm (d)
- ECE R10, IP50
- 10 years







PIR Switch



- \* Fly lead connection
- 8 Not applicable
- × 140mm (l) x 100mm (h) x 20mm (d)
- ✓ ECE R10, IP50
- ① 5 years



## **Labcraft Slimline PIR** PIR Switch

- 12v 391.TST105PIR
- C White
- \* Fly lead connection
- 8 Not applicable
- X 120mm (I) x 44mm (h) x 19mm (d)
- ✔ ECE R10, IP50
- ① 5 years









## **Labcraft Slimline PIR** PIR Switch

- 12v 391.TSTI5PIR
- C White
- \* Fly lead connection
- Not applicable
- X 120mm (I) x 44mm (h) x 19mm (d)
- ✔ ECE R10, IP50
- ① 5 years

www.dun-bri.com / 01763 274185